



## (RHD) TOYOTA PRADO 250 WX+ 2.8D AT ADVENTURE PLUS MY2025 -BLACK

VEHICLE CODE: RPRADO2502.8D\_25

**TECHNICAL FEATURES** 

**ENGINE** 

Number of cylinders:

Cylinder in line Engine Type:

Diesel Fuel type: 2755 Displacement (cc):

Max power kW/rpm: 150/3000-3400 Max power HP/rpm: 204/3000-3400 Max torque Nm: 500/1600-2800

**BODY** 

SUV Body style: Number of doors: 5











**DIMENSIONS** 

Ground clearance (mm): 215.3 Wheelbase (mm): 2850

Dimensions (Lxwxh) in mm: 4925x1980x1935

**TRANSMISSION** 

Gearbox: Automatic
Transmission: All time 4x4
Rear differential: Electronic locking
Central differential: Limited slip

Drive mode select: Sport, Normal, Eco

**WEIGHT/CAPACITIES** 

Number of seats: 7
Fuel tank capacity (L): 80
Additional fuel tank capacity (L): 30
Curb weight (kg): 2515
Gross vehicle weight (kg): 3100

**BRAKES** 

Parking brake: Electric

Front brake: Ventilated discs
Rear brake: Ventilated discs

**SUSPENSIONS** 

Front suspension: Double triangle Rear suspension: Multi-link

**TYRES** 

Tyre dimension: 265/60 R20

**EXTERIOR** 

Roof rail

Wheels: Alloy
Adjustable side mirrors: Electric
Folding side mirrors: Electric

Side mirrors memory system

Front grill: Gray
Bumper - Front Rear: Colored

Lower engine cover

Towing hook: Front, Rear Footboard: Sidestep Mudguards: Front, Rear

Spoiler: Rear











### **INTERIOR & COMFORT**

Radio: Radio MP3
Touchscreen: 12.3"
Connections: USB, HDMI

USB charging ports: Front, 2nd row, 3rd row

Wireless Charging

Loudspeakers: 14

Head Up Display

Trip computer: LCD 12.3"

Air conditioning: Automatic multi-zone

Rear air conditioning: Automatic

Cool box

Locking glove box

Power windows: Front, Rear

Privacy windows: Rear

Central door locking

Smart keys

Push & start system Keyless entry system

Steering wheel: Leather

Adjustable steering wheel: Height and reach adjustable

Upholstery: Leather

Power seats: Driver & Passenger Ventilated seats: Front, 2nd row Heated seats: Front, 2nd row

Lumbar support

Video camera: Panoramic view monitor (360°)

Parking sensor: Front / Rear

Day/night automatic rearview mirror

Power back door

Power back door with kick sensor

Electric power steering

#### **PASSIVE SAFETY**

Airbags: Driver, Passenger, Side, Curtains, Knees (driver & passenger)

Anti-theft alarm

Seatbelts - Front:2 x 3 pointsSeatbelts - 2nd row:3 pointsSeatbelts - 3rd row:2 pointsSeatbelt pretensioner:Front, Rear

ISOFIX fixings: Rear

Headrests: Front, 2nd row, 3rd row

Fire extinguisher

Spare wheel: Steel

Spare Wheel Location: Under the Vehicle

















### **ACTIVE SAFETY**

Immobilizer

Seatbelt warning

Full LED Headlamps:

Daytime running lights: LED Fog lamps: Front

ABS

VSC Electronic stability control:

Downhill assist control

Crawl control

Multi-terrain selects (MTS)

Electronic Brakeforce distribution (EBD)

Cruise control

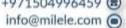
Emergency warning triangle

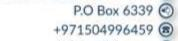

































































# www.milele.com (®)









